

Vertiv[™] Liebert[®] GXT5 UPS

500 - 3000VA 120V

Intelligent and Efficient UPS for Protection of Your Mission-Critical Applications



Intelligent and Efficient UPS for Protection of Your Mission-Critical Applications

The Vertiv™ Liebert® GXT5 UPS is an online double conversion UPS solution which offers premium power outage protection and continuous power conditioning in a compact and flexible rack/tower form factor.

The Liebert GXT5 single-phase UPS operates with high power efficiency, making it ideally suited to protect critical infrastructure in both centralized and edge network applications.

Scalable runtime options with matching external battery cabinets offer additional flexibility when extended uninterrupted power is required. Plus, the Liebert GXT5 provides battery health status and replacement date prediction for intelligent battery health management.

The UPS system is easy to deploy and maintain due to its user-friendly LCD interface and remote management capabilities supported by the Vertiv RDU101 communications card which makes the Liebert GXT5 compatible with Vertiv infrastructure management solutions such as LIFE™ Services, environmental sensors, *Trellis™* Power Insight, and more.

With market leading efficiency and unity power factor operation, the Liebert GXT5 will meet your critical application needs. And you can rest assured that your business is protected with this Vertiv solution that includes a standard, three-year advanced exchange product warranty.

What's in the box

- UPS
- Tower stand
- 4-Post Rack Mounting Kit
- USB Cable
- Quick Start Guide
- Safety Manual
- Power Insight management software (free download from Vertiv.com)



Liebert GXT5 Features

Leading UPS Technology

- High output power factor = up to 1.0
- Full-color graphic LCD with gravity sensing orientation
- Individually controllable output power sockets
- External battery cabinets with auto-detection
- Battery health status and replacement date prediction
- Remote management, update, and configuration capabilities
- Optimized thermal management and variable speed fan

Efficient and Green Product

- High efficiency in online mode
- Energy Star® 2.0 certified
- Even higher efficiency (up to 98%) in Active ECO mode
- Programmable outlets for power cycling hung equipment and optimum battery usage
- Compliance with Restriction of Hazardous Substances (RoHS) directive and the Registration, Evaluation, Authorization and Restriction of Chemicals (REACH) regulation

Solutions Wide

- Compact rack/tower design
- Broad range of services and extended warranty
- Easy to install, configure and operate
- Vertiv RDU101 network communications card with advanced features
- Compatibility with environmental sensors
- Integrated dry-contacts with selectable definition
- Free *Trellis*™ Power Insight management software
- Serial port for out-of-band management with Avocent® serial consoles
- Automatic internal bypass and external maintenance bypass options



Vertiv™ Liebert® GXT5 Features



3

Vertiv™ Liebert® GXT5 | 500 - 3000VA 120V UPS

How You Benefit from the Vertiv™ Liebert® GXT5 UPS

Designed for high availability



- The higher power factor (0.9 1.0) ensures the connection of more loads and IT equipment
- With individually controlled output receptacles, you can manage power to individual devices without impacting other critical network equipment operation
- Minimum downtime of the device provided by hot-swappable, user-replaceable battery modules which can be changed during operation
- LIFE™ Services helps to enhance uptime, as well as operational efficiency with continuous remote monitoring, expert analysis, and proactive response
- Automatic self-test

User-friendly installation and operation



- Easy-to-read, gravity-sensing graphical color display
- Intuitive user interface for local configuration and management
- Support for the Vertiv suite of remote management tools
 (Trellis™ Power Insight, RDU101 network interface card, and serial connectivity support)
- Auto-detection of external battery cabinets enables faster deployment and accurate runtime information
- Remote UPS firmware upgrade capability ensures the UPS has the latest features and enhancements

Longer service life and runtime of the batteries



- Extended runtimes provided by the addition of external battery cabinets
- Improved battery care by temperature-compensated battery charging
- Intelligent battery health management ensures a longer service life (optimized battery maintenance and replacement when needed)

Optimized energy and capacity management



- Active ECO operating mode with up to 98% efficiency
- Efficiency in online double conversion mode up to 95%
- Energy Star 2.0 certified
- Four individually programmable output receptacles can be use to extend runtime for the most critical loads and smart disconnection of the less critical ones

Seamless connectivity



- Four onboard, user-definable dry contact I/O for integration of support management systems
- Supports SNMP, web, and environmental sensors with the optional RDU101 communications card
- Serial connection for integration of Avocent® ACS product or direct serial management and control of the UPS



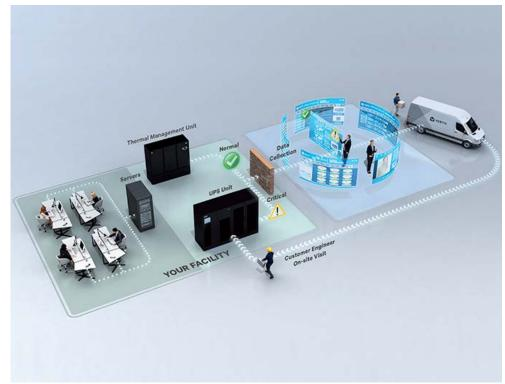
Power Assurance Package: Comprehensive Service Support for Critical Systems

- Five-year protection plan with 100% parts coverage and 24x7 emergency service
- On-site installation and startup of UPS and internal batteries (excludes hard-wired applications); configuration of new UPS and accessories; and if purchased, safe removal and disposal of legacy UPS and batteries
- On-site service support available 24x7 (within 150 miles of regional service center) and includes 100% labor and travel coverage
- **100% parts coverage** for UPS and includes internal batteries, POD (power output distribution), and web card
- 24x7 access to customer resolution center and online access to Customer Services Network

Key benefits:

- Hassle-free management of multi-site rollouts
- Frees up time-strapped IT staff by managing and tracking UPS health, maintenance and service
- Reduces the worry of critical equipment downtime
- Ensures rapid recovery in the event of failure (within 24-48 hours)
- Frees you from the responsibility of handling and documenting the disposal of legacy UPS and batteries

Remote Diagnostic Services for Rapid Response



Refer to page 11 for service offerings' SKUs

Uptime assurance

- Continuous monitoring for early detection of trends and operating anomalies
- Analysis and interpretation of alarm and status messages

Rapid incident response

- Automatic transmission of data for analysis
- Concurrent diagnosis and dispatch of engineer to site
- Shipment of parts for corrective maintenance

Increased insight and ease of management

- Notification of operating conditions that may impact system health
- Periodic trend and analysis reports
- Integration of remote and on-site services to ensure business continuity

Vertiv™ Liebert® GXT5 | 500 - 3000VA 120V UPS

| | | | · |
|-----|--------|-------|-----------|
| | hnical | Shoot | tications |
| 166 | IIIILa | JUECI | fications |
| | | | |

| | GX 15-500LVR 12UXL | GX15-/50LVR12UXL | GX 15-1000LVR 12UXL | GX 15-1500LVR 120XL | GX 15-2000LVR 12UXL | GX15-3000LVR12UXL |
|--|---|---|---|--|--|--|
| Ratings (VA/W) | 500VA/500W | 750VA/750W | 1000VA/1000W | 1500VA/1350W | 2000VA/1800W | 3000VA/2700W |
| Dimensions, inc | ches (mm) | | | | | |
| Unit W x D X H | 16.9 x 15.7 x 3.4 (430 x 400 x 85) | 16.9 x 15.7 x 3.4 (430 x 400 x 85) | 16.9 x 15.7 x 3.4 (430 x 400 x 85) | 16.9 x 18.5 x 3.4 (430 x 470 x 85) | 16.9 x 18.5 x 3.4 (430 x 470 x 85) | 16.9 x 21.3 x 3.4 (430 x 540 x 85) |
| Weight, pounds | _ | (430 X 400 X 83) | (430 X 400 X 83) | (430 X 470 X 83) | (430 X 470 X 83) | (430 X 340 X 83) |
| Unit | 37 (16.8) | 37 (16.8) | 37 (16.8) | 46.2 (21) | 47.5 (21.6) | 66(30) |
| Input AC Paran | neters | | | | | |
| • | Typical 120V | Typical 120V | Typical 120V | Typical 120V | Typical 120V | Typical 120V |
| Range | Range: 60-150V | Range: 60-150V | Range: 60-150V | Range: 60-150V | Range: 60-150V | Range: 60-150V |
| Frequency | 40-70Hz; Auto Sensing 10 ft. attached w/ NEMA | 40-70Hz; Auto Sensing 10 ft. attached w/ NEMA | 40-70Hz; Auto Sensing 10 ft. attached w/ NEMA | 40-70Hz; Auto Sensing 10 ft. attached w/ | 40-70Hz; Auto Sensing 10 ft. attached w/ | 40-70Hz; Auto Sensing 10 ft. attached w/ |
| Input Power Cord | 5-15P plug | 5-15P plug | 5-15P plug | NEMA 5-15P A plug | NEMA L5-20P A plug | NEMA L5-30P plug |
| Output AC Para | meters | | | | | |
| Output Receptacles | 5-15R × 6 | 5-15R × 6 | 5-15R × 6 | 5-15R × 6 | L5-20R+5-20R × 6 | L5-30R+5-20R × 6 |
| Typical 120V User selectable output | 110/115/120/125VAC (user-configurable); ±3% | 110/115/120/125VAC (user-configurable); ±3% | 110/115/120/125VAC (user-configurable); ±3% | 110/115/120VAC (user-configurable); ±3% | 110/115/120VAC (user-configurable); ±3% | 110/115/120VAC (user-configurable); ±3% |
| Waveform | Sine wave | Sine wave | Sine wave | Sine wave | Sine wave | Sine wave |
| Utility (AC) Mode Overload | >200% for 250ms; 150- 200% for 50 seconds; 125- 150% for 60 seconds; 105-125% for 60 seconds | >200% for 250ms; 150- 200% for 50 seconds; 125- 150% for 60 seconds; 105-125% for 60 seconds | >200% for 250ms; 150- 200% for 50 seconds; 125- 150% for 60 seconds; 105-125% for 60 seconds | >200% for 250ms; 150- 200% for 2 seconds; 125- 150% for 50 seconds; 105-125% for 60 seconds | >200% for 250ms; 150- 200% for 2 seconds; 125- 150% for 50 seconds; 105-125% for 60 seconds | >200% for 250ms; 150- 200% for 2 seconds; 125- 150% for 10 seconds; 105-125% for 15 seconds |
| Battery | | | | | | |
| Туре | Valve-regulated, non-spillable, lead acid | Valve-regulated, non-spillable, lead acid | Valve-regulated, non-spillable, lead acid | Valve-regulated, non-spillable, lead acid | Valve-regulated, non-spillable, lead acid | Valve-regulated, non-spillable, lead acid |
| Backup Time (100% Load) | 17.9 | 10.4 | 6.7 | 6.7 | 4 | 4 |
| Backup Time (50% Load) | 40.4 | 25.5 | 17.9 | 18.8 | 12.3 | 12.6 |
| +1 External Battery Cabinet (100% Load) | 76.3 | 45.4 | 32.6 | 32.4 | 22 | 22.2 |
| +1 External Battery Cabinet (50% Load) | 147.8 | 102.4 | 76.5 | 79.7 | 53.6 | 54.6 |
| Environmental | Requirements | | | | | |
| Operating Temperature, °F (°C) | +32 to +104 (0 to 40) | +32 to +104 (0 to 40) | +32 to +104 (0 to 40) | +32 to +104 (0 to 40) | +32 to +104 (0 to 40) | +32 to +104 (0 to 40) |
| Storage Temperature, °F (°C) | -4 to +140 (-20 to 60) contain batteries will be from -15 to 40°C. | -4 to +140 (-20 to 60) contain batteries will be from -15 to 40°C. | -4 to +140 (-20 to 60) contain batteries will be from -15 to 40°C. | -4 to +140 (-20 to 60) contain batteries will be from -15 to 40°C. | -4 to +140 (-20 to 60) contain batteries will be from -15 to 40°C. | -4 to +140 (-20 to 60) contain batteries will be from -15 to 40°C. |
| Relative Humidity | 0% to 95%, non-condensing | 0% to 95%, non-condensing | 0% to 95%, non-condensing | 0% to 95%, non-condensing | 0% to 95%, non-condensing | 0% to 95%, non-condensing |
| Operating Elevation | 10,000 ft. (3,000m) | 10,000 ft. (3,000m) | 10,000 ft. (3,000m) | 10,000 ft. (3,000m) | 10,000 ft. (3,000m) | 10,000 ft. (3,000m) |
| Storage Elevation | 50,000 ft. (15,000m) | 50,000 ft. (15,000m) | 50,000 ft. (15,000m) | 50,000 ft. (15,000m) | 50,000 ft. (15,000m) | 50,000 ft. (15,000m) |
| Audible Noise | <46dBA max @ 3 ft. (1m) front and sides | <46dBA max @ 3 ft. (1m) front and sides | <46dBA max @ 3 ft. (1m) front and sides | < 46dBA at 3 ft. (1m) front and side | <48dBA max @ 3 ft. (1m) front and side | <48dBA max @ 3 ft. (1m) front and side |
| Agoner | < 43dBA, at 3 ft. (1m) rear | < 43dBA, at 3 ft. (1m) rear | < 43dBA, at 3 ft. (1m) rear | < 45dBA at 3 ft. (1m) rear | <48dBA max @ 3 ft. (1m) rear | <48dBA max @ 3 ft. (1m) rea |
| Agency | | | | | | |
| Surge Immunity | ANSI C62.41 Category B | ANSI C62.41 Category B | ANSI C62.41 Category B | ANSI C62.41 Category B | ANSI C62.41 Category B | ANSI C62.41 Category B |
| Transportation | ISTA Procedure 1A UL 1778 4th Edition and | ISTA Procedure 1A UL 1778 4th Edition and | ISTA Procedure 1A UL 1778 4th Edition and | ISTA Procedure 1A UL 1778 4th Edition and | ISTA Procedure 1A UL 1778 4th Edition and | ISTA Procedure 1A UL 1778 4th Edition and |
| Safety | CSA 22.2 No. 107.1 | CSA 22.2 No. 107.1 | CSA 22.2 No. 107.1 | CSA 22.2 No. 107.1 | CSA 22.2 No. 107.1 | CSA 22.2 No. 107.1 |
| Emissions | FCC Part 15 (Class A) - CISPR22 Class A (RFI) | FCC Part 15 (Class A) - CISPR22 Class A (RFI) | FCC Part 15 (Class A) - CISPR22 Class A (RFI) | FCC Part 15 (Class A) - CISPR22 Class A (RFI) | FCC Part 15 (Class A) - CISPR22 Class A (RFI) | FCC Part 15 (Class A) - CISPR22 Class A (RFI) |
| Environmental | WEEE and ROHS2 REACH | WEEE and ROHS2 REACH | WEEE and ROHS2 REACH | WEEE and ROHS2 REACH | WEEE and ROHS2 REACH | WEEE and ROHS2 REACH |
| Warranty | | | | | | |
| | Std. 3 year; Opt. 2 year | Std. 3 year; Opt. 2 year | Std. 3 year; Opt. 2 year | Std. 3 year; Opt. 2 year | Std. 3 year; Opt. 2 year | Std. 3 year; Opt. 2 year |

GXT5-500LVRT2UXL GXT5-750LVRT2UXL GXT5-1000LVRT2UXL GXT5-1500LVRT2UXL GXT5-2000LVRT2UXL GXT5-3000LVRT2UXL



Vertiv[™] VR Rack

Supports a wide variety of equipment and gives you the flexibility you need with easy installation

Vertiv™ Geist™ rPDU

Reliably distributes power to the rack, supporting dynamic data center operations and DCIM

Vertiv™ SwitchAir

Prevents overheating of network switches by directing cool air to switch intakes, keeping hot exhaust air out

Vertiv[™] ACS Console

Enables integrated remote monitoring, out-of-band management, and IoT connectivity

Vertiv™ KVM Switch

Enables single-point access for switching between multiple computers

Vertiv™ Rack Cooling

Provides energy-efficient cooling close to the IT equipment and UPS units

Vertiv™ Liebert® GXT5

Helps protect missioncritical equipment from all power disturbances due to blackouts, brownouts, sags, surges or noise interference

Accessories

Racks and enclosures: Support a wide variety of equipment with the Vertiv™ VR Rack including servers, storage, switches, routers, PDUs, UPS units, console port servers, and KVM switches.

Rails and mounting hardware:

Install equipment with a four-post rail kit and hardware for mounting in a 19- or 23-inch rack or choose a two-post telecom rack for front-or mid-chassis, wall, or Zero U configuration.

Rack mount PDUs: For basic or intelligent power distribution that helps prevent overloaded circuits in the data center, choose from products such as upgradable PDUs, inline power meters, transfer switches, and monitoring sensors.

Extended battery modules:

Enable scalable runtime for support during extended power outage situations by adding reliable power and protection to new or existing deployments.

Environmental sensor: Maintain knowledge of remote environments with temperature, humidity and leak detection, or monitor available dry-contact sensors for security access control or smoke detection.

7

Available Accessories for the Vertiv™ Liebert® GXT5 UPS



External battery cabinets and replacement battery kits

| UPS | External battery cabinets | Replacement battery kits |
|-------------------|---------------------------|--------------------------|
| GXT5-500LVRT2UXL | GXT5-EBC36VRT2U | GXT5-36VBATKIT |
| GXT5-750LVRT2UXL | GXT5-EBC36VRT2U | GXT5-36VBATKIT |
| GXT5-1000LVRT2UXL | GXT5-EBC36VRT2U | GXT5-36VBATKIT |
| GXT5-1500LVRT2UXL | GXT5-EBC48VRT2U | GXT5-48VBATKIT |
| GXT5-2000LVRT2UXL | GXT5-EBC48VRT2U | GXT5-48VBATKIT |
| GXT5-3000LVRT2UXL | GXT5-EBC72VRT2U | GXT5-72VBATKIT |



Network communications and environmental sensors

| Network Communications | RDU101 | Intellislot web card for SNMP and web management. Supports environmental sensors. |
|---------------------------|--|---|
| | IS-RELAY | Intellislot Interface Kit for Relay Contacts |
| Environmental Sensors | SN-Z01 | Integrated cable with single temperature sensor |
| | SN-Z02 | Integrated cable with three temperature sensors |
| | SN-Z03 | Integrated cable with three temperature and one humidity sensors |
| | SN-T | Modular with single temperature sensor |
| | SN-TH | Modular with single temperature and single humidity sensor |
| | SN-2D | Modular with two door contact inputs |
| | SN-3C | Modular with three dry contact inputs |
| | SN-L20 | Modular leak zone sensor with 20 foot cable (Liebert RDU-S only) |
| UPS manageability options | Trellis™ Power Insight Software Management | Trellis™ Power Insight is a complimentary web-based software designed to monitor up to 100 Vertiv™ UPSs and rPDUs |



MicroPOD - Maintenance bypass and output distribution

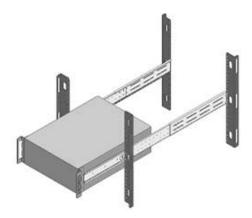
The Liebert® MicroPOD (Power Output Distribution) is a maintenance bypass option for UPS products, 3 kVA and below. It allows removal of the UPS without powering down the connected equipment. The 2U POD's can be installed on the floor or mounted to a Liebert GXT5 UPS using the included mounting brackets.

| UPS VA rating | POD model number | Output receptacles | Plug to utility |
|----------------|------------------|--|-----------------|
| 500-1500VA UPS | MP2-115HW | Hard Wired | Hardwired |
| | MP2-115A | 8 x 5-15R | 5-15P |
| 2000VA UPS | MP2-120HW | Hard Wired | Hardwired |
| | MP2-120C | 8 x 5-15/20R | 5-20P |
| | MP2-120E | 4 x 5-15/20R; 1 x L5-20R | 5-20P |
| 3000VA UPS | MP2-130HW | Hard Wired | Hardwired |
| | MP2-130C | 8 x 5-15/20R | L5-30P |
| | MP2-130E | 2 x 5-15/20R; 1 x L5-30R; 4 x 5-15/20R | L5-30P |
| | MP2-130P | 4 x 5-15R; 2 x L5-20R | L5-30P |

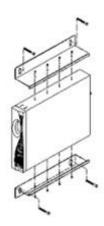




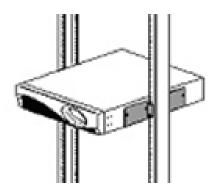




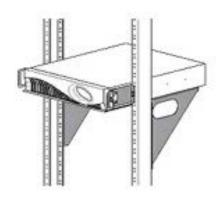
Rack Slide Kits for all Liebert GXT5 Rack Tower Models (RMKIT 18-32)



Wall Mount Bracket Kit for GXT5 500VA – 3000VA models WMBKT2U and WBMKT2U-SS



2UTELECOMRKIT



Rack Shelves - Center mount shown RS600 / RS800



Standard Kit included inside the UPS box 201193G1L

Mounting Kit Options

| Application | Model Supported | Style | Model | Description |
|----------------------|---|---------|---------------|--|
| 2 Post- Telecom rack | | Shelf | RS500 | Flush-mount shelf for 19" rack wide |
| | Entire GXT5 UPS family | Shelf | RS600 | Center-mount shelf for 19" rack wide |
| | (500VA to 10kVA) | Shelf | RS700 | Flush-mount shelf for 23" rack wide |
| | | Shelf | RS800 | Center-mount shelf for 23" rack wide |
| | CVTE up to 214/A | Bracket | 2UTELECOMRKIT | Only center-mount bracket for 19" rack wide |
| | GXT5 up to 3kVA | Bracket | 2POSTRMKIT | Front flush/ center-mount bracket - 4-piece design |
| Wall Mount | GXT5 up to 3kVA | Bracket | WMBKT2U | Wall mount bracket holds (1) GXT5 2U or (1) PSI5 2U product, steel painted black |
| | | Bracket | WMBKT2USS | Wall mount bracket holds (1) GXT5 2U or (1) PSI5 2U product, stainless steel |
| 4 Post rack | Entire GXT5 UPS family (500VA to 10kVA) | Bracket | RMKIT18-32 | Cabinet/racks with 18" - 32" deep support rails - Telescopic rail |

Note: RS600 and RS800 kits include adapter brackets for installation of up to (2) Liebert GXT5 2U model

Vertiv™ Liebert® GXT5 | 500 - 3000VA 120V UPS

Liebert® GXT5 UPS - Power Assurance Services

Power Assurance Package

| Bundled Start-up Service AND 5-Year On-site Emergency Response | Standard | With LIFE™ Services | With Removal | With LIFE and Removal |
|---|-------------|---------------------|----------------|-----------------------|
| Equipment Model / Type | Part Number | Part Number | Part Number | Part Number |
| Liebert GXT5 UP TO 3 KVA | PAPGXT-1K3K | PAPGXT-1K3KLF | PAPGXT-1K3KRMV | PAPGXT-1K3KRLF |
| External Battery Cabinet (36V or 48V or 72V) | PAPGXT-BATT | PAPGXT- | N/A | N/A |

Power Startup Services

| Startup Service Only | Standard | With Removal |
|--|---------------|------------------|
| Equipment Model / Type | Part Number | Part Number |
| Liebert GXT5 UP TO 3 KVA | SUGXT-1K3K | SUGXT-1K3KRMV |
| External Battery Cabinet (36V or 48V or 72V) | SUGXT-EXTBTCB | SUGXT-EXTBTCBRMV |

Power Emergency Services

| 5-Year On-site Emergency Coverage - Only | Standard | With LIFE Services |
|--|------------------|--------------------|
| Equipment Model / Type | Part Number | Part Number |
| Liebert GXT5 UP TO 1 KVA | PEPGXT-1K5YR | PEPGXT-1KLF |
| Liebert GXT5 1.5 kVA | PEPGXT-15005YR | PEPGXT-1500LF |
| Liebert GXT5 2.0 kVA | PEPGXT-20005YR | PEPGXT-2000LF |
| Liebert GXT5 3.0 kVA | PEPGXT-30005YR | PEPGXT-3000LF |
| External Battery Cabinet 36V | PEPGXT-36VBAT5YR | N/A |
| External Battery Cabinet 48V | PEPGXT-48VBAT5YR | N/A |
| External Battery Cabinet 72V | PEPGXT-72VBAT5YR | N/A |

Power Assurance Package - Summary

- Includes all below "Power Start-up Services" and "Power Emergency Services" support
- One Preventative Maintenance visit after 3rd year (5-10kVA UPS only)

Power Startup Services - Summary

- Installation includes mounting and start-up of new UPS or EBC (excludes hard-wired applications)
- Services performed by Vertiv factory trained technician
- Services performed 7 X 24, excluding national holidays within the 48 contiguous states and Hawaii
- Removal and disposal of existing UPS or EBC equipment, if selected

Power Emergency Services - Summary

- On Site Service Support
- Full-service five (5) year contract term commencing upon the start-up date
- 100% parts coverage, including internal batteries, POD and web card
- 100% labor and travel coverage 7 days/week, 24 hours/day
- 24-Hour Customer Resolution Center via 1-800-LIEBERT
- Access to Customer Services Network portal

LIFE Services includes above plus:

Continuous Monitoring, Expert Analysis, and Proactive Response

Note: LIFE Services requires an RDU101 card, which is included on all 5000VA to 10000VA models. Please refer to the Scopes of Work for full and additional details.



500-1500VA - 120V Rack/Tower

External Battery Connector

Scalable runtime solution supported for extended outage protection

4 x Individually Controllable Receptacle

Manage load on battery and control unauthorized access to UPS receptacle



Communications

SNMP, Serial, Dry contact, Local USB Local and remote configuration and UPS Management

NEMA 5/15P input with over current protection

Simple installation and power on with connected input cord

2000VA - 120V Rack/Tower

External Battery Connector

Scalable runtime solution supported for extended outage protection

NEMA L5-20R

Support larger devices or rack PDU

4x Individually Controllable Receptacle, 2x Always on Receptacles

Manage load on battery and control unauthorized access to UPS receptacle



Communications

SNMP, Serial, Dry contact, Local USB Local and remote configuration and UPS Management

NEMA L5-20P input with over current protection

Includes NEMA 5-20 Adapter Cable for non-locking receptacles

3000VA - 120V Rack/Tower

External Battery Connector

Scalable runtime solution supported for extended outage protection

NEMA L5-30R

Support larger devices or rack PDU

4x Individually Controllable Receptacle, 2x Always on Receptacles

Manage load on battery and control unauthorized access to UPS receptacle



Communications

SNMP, Serial, Dry contact, Local USB Local and remote configuration and UPS Management

NEMA L5-30P input with over current protection

Simple installation and power on with connected input cord



© 2020 Vertiv Group Corp. All rights reserved. Vertiv[™] and the Vertiv logo are trademarks or registered trademarks of Vertiv Group Corp. All other names and logos referred to are trade names, trademarks or registered trademarks of their respective owners. While every precaution has been taken to ensure accuracy and completeness here, Vertiv Group Corp. assumes no responsibility, and disclaims all liability, for damages resulting from use of this information or for any errors or omissions. Specifications, rebates and other promotional offers are subject to change at Vertiv's sole discretion upon notice.